

### **Disclaimer**

All information contained in this document (including statements of opinion and expectation, if any)(the "Information") is provided as general information to holders (the "Noteholders") of US\$320,600,000 Class A Notes and the Class A Notes due 2038 ("Class A Notes"), US\$72,600,000 Class B Notes and the Class B Notes, the "Notes") issued by Bayfront Infrastructure Capital Pte. Ltd. (the "Issuer")

This document is intended for the Noteholders only.

None of Clifford Capital Pte. Ltd. (in its capacity as the Sponsor), the Issuer, any entity owned by or affiliated to the Sponsor or the Issuer, or any of their respective directors, officers, employees, representatives, advisors and agents (all of the foregoing collectively, the "Issuer Group"), Clifford Capital Pte. Ltd. (in its capacity as the Collateral Manager), and Deutsche Bank AG, Singapore Branch in its capacity as Transaction Administrator, nor any person who controls any of them nor any director, officer, employee, representative, advisor nor agent or affiliate of any such person (collectively with the Collateral Manager and the Transaction Administrator, the "Services Providers") makes any representation or warranty with respect to the accuracy or completeness of any information or idea contained in this document or is under any obligation to update this document, correct any inaccuracies, provide the Noteholders with access to any additional material or notify the Noteholders of any change in the Information and each of them reserves the right to amend or replace the same at any time upon their sole discretion.

Information contained in this document regarding the Portfolio has been prepared on the basis of information and reports received from the Facility Agents. None of the Information in this document regarding the Portfolio has been prepared, reviewed or approved by any of the Facility Agents, or any of their affiliates. None of the Issuer, the Issuer Group, the Services Providers, or any other person has received any representation, warranty or other assurance with respect to the quality of such Information, or has otherwise independently verified such Information or determined the accuracy or completeness of such Information. Accordingly, the Noteholders should not place undue reliance on such Information.

Nothing contained in the Information is, or shall be relied upon as a promise or representation as to the past or future performance of the Issuer, the Issuer Group, or the Portfolio. The Information may include certain statements, estimates and projections with respect to the anticipated future and financial and operating performance of the Issuer, the Issuer Group, or the Portfolio that should not be regarded as an indication of the future performance or results of the Issuer, the Issuer Group or the Portfolio. Certain information and data used in preparing this document may have been obtained from various external sources, and have not been or cannot be, verified. Such information and data, any illustrative models or additional evaluation material and any tests applied and included in this document may reflect significant assumptions and judgments which may or may not prove to be correct and there can be no assurance that any estimates or assessments will be realised.

This document is not intended to be exhaustive and does not purport to contain all the information that the Noteholders may require. Information shall be not be regarded by the Noteholders as a substitute for the exercise of their own judgment and each Noteholder should conduct its own investigation and analyses of Information contained in this document and rely on its own examination of the aspects of the transaction. The Noteholders should not construe any of the contents herein as advice relating to business, financial, legal, taxation or investment matters and are advised to consult their own business, financial, legal, taxation and other advisors and observe all applicable laws and regulations of any relevant jurisdiction.

This document is for the purposes of information only and is not and does not constitute or form part of, and is not made in connection with, any offer, invitation or recommendation to sell or issue, or any invitation or solicitation of any offer to subscribe for or purchase any securities of any entity by any person including, without limitation, in any jurisdiction in which it is unlawful to make such offer, solicitation or sale, and neither this document nor anything contained in it shall form the basis of, or be relied upon in connection with, any contract or investment decision.

In particular, this document does not constitute an offer of securities for sale in the United States or any other jurisdiction where it is unlawful to do so. The Notes described herein have not been, and will not be, registered under the Securities Act or the securities laws of any state of the United States or other jurisdiction. The Notes may not be offered or sold or otherwise transferred within the United States or to, or for the account or benefit of a U.S. person.

None of the Issuer, the Issuer Group or the Services Providers shall have any liability for any loss or damage (direct or indirect) suffered by any Noteholder or any other prospective purchasers or persons on any account of their use of, any errors therein or reliance on any representations (express or implied) contained in, or any omissions from this document or any information transmitted orally, in writing, electronically or in any other form or the distribution and / or possession of any Information in this document to the Noteholder or prospective purchasers or persons in the course of its investigation and evaluation of the Issuer, the Portfolio or the Notes.

This document and the information contained herein is solely for the use of the person it is addressed to and its professional advisors. Release, transmission, distribution or reproduction, directly or indirectly, to any other person is prohibited.



# **Summary**

Summary Liabilities	Balance (US\$)	All in Rate (%)	10.111		Moody's Original	Rating Current
Class A	142,261,339.2	1.70125	145	1,216,833.4	Aaa(sf)	Aaa(sf)
Class B	72,600,000.0	2.20125	195	803,492.9	Aa3(sf)	Aa2(sf)
Class C	19,000,000.0	3.40125	315	324,913.9	Baa3(sf)	Baa2(sf)
Sub Note	45,800,000.0		N/A			
Total	279,661,339.2			2,345,240.2		

LIBOR (6 months)	0.25125%
Next Payment Date	12-July-2021

Assets US\$	Test Results Summary
-------------	----------------------

Adjusted Collateral Principal Amount				
Aggregate Principal Balance of Collateral Obligations	267,407,860.9	Test Type	Pass	Fail
(other than Caa Excess Obligations, Defaulted Obligations or Long Dated Collateral Obligations)		Interest Coverage Tests	2	0
Aggregate Balance of Defaulted Obligations	0.0	Overcollateralization Tests	2	0
Aggregate Balance of Long Dated Obligations	0.0	Total	4	0
Aggregate Balance of Caa Excess	0.0			
Balance in Principal Account and Principal Fixed Deposit Account	12,253,478.3			
Fotal:	279,661,339.2			



# **Coverage Tests as of 31-Mar-2021**

Test Number	Test Description	Max/Min	Trigger	Current Result (A/B)	Adjusted Collateral Principal Amount / Interest Coverage Amount (A)	Principal Amount Outstanding for Relevant Classes of Notes / Scheduled Interest Payments on Relevant Classes of Notes (B)	Previous Result <sup>1</sup>	Pass / Fail
1	Class A/B Overcollateralization Test	Minimum	111.5%	130.2%	279,661,339.2	214,861,339.2	125.8%	Pass
2	Class C Overcollateralization Test Minimur		106.6%	119.6%	279,661,339.2	233,861,339.2	117.0%	Pass
3	Class A/B Interest Coverage Test	Minimum	110.0%	177.0%	3,576,759.5	2,020,326.3	187.1%	Pass
4	Class C Interest Coverage Test Minim		ass C Interest Coverage Test Minimum 105.0% 152.5%		3,576,759.5	3,576,759.5 2,345,240.1		



<sup>&</sup>lt;sup>1</sup> As of 29-December-2020

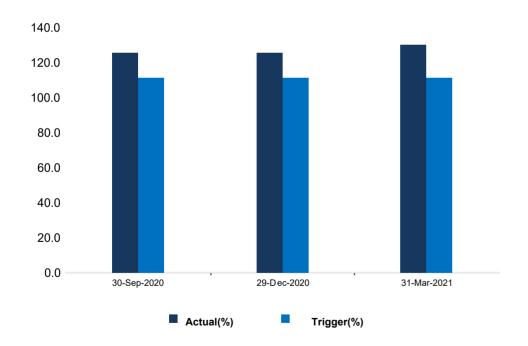
## Overcollateralization Test History as of 31-Mar-2021

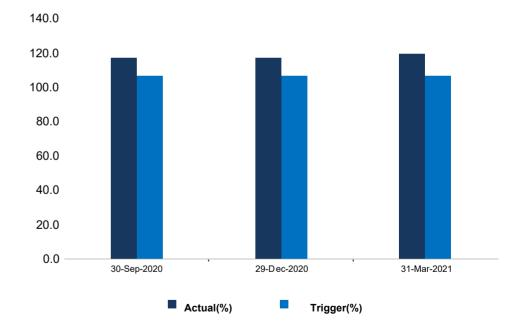
#### Class A/B Overcollateralization Test

Test Description										
Date	Actual	Trigger	Headroom	Result						
31-Mar-2021	130.2%	111.5%	18.7%	Pass						
29-Dec-2020	125.8%	111.5%	14.3%	Pass						
30-Sep-2020	125.8%	111.5%	14.3%	Pass						

#### **Class C Overcollateralization Test**

Test Description										
Date	Actual	Trigger	Headroom	Result						
31-Mar-2021	119.6%	106.6%	13.0%	Pass						
29-Dec-2020	117.0%	106.6%	10.4%	Pass						
30-Sep-2020	117.0%	106.6%	10.4%	Pass						





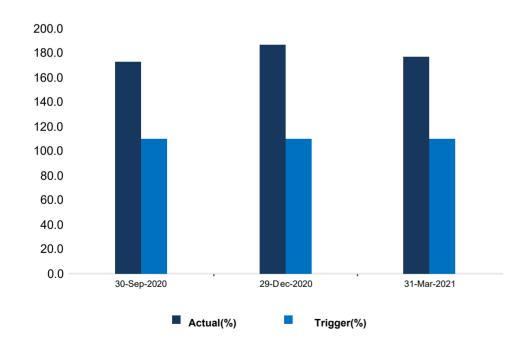
## **Interest Coverage Test History as of 31-Mar-2021**

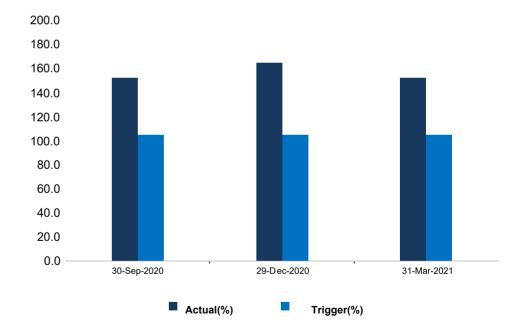
### **Class A/B Interest Coverage Test**

Test Description										
Date	Actual	Trigger	Headroom	Result						
31-Mar-2021	177.0%	110.0%	67.0%	Pass						
29-Dec-2020	187.1%	110.0%	77.1%	Pass						
30-Sep-2020	173.1%	110.0%	63.1%	Pass						

### **Class C Interest Coverage Test**

Test Description								
Date	Actual	Trigger	Headroom	Result				
31-Mar-2021	152.5%	105.0%	47.5%	Pass				
29-Dec-2020	164.7%	105.0%	59.7%	Pass				
30-Sep-2020	152.4%	105.0%	47.4%	Pass				





### **Manager's Update as of 31-Mar-2021 (1 / 2)**

### A. Material Credit Updates

#### Overall Portfolio Update

The Weighted Average Rating Factor ("WARF") of the Portfolio as of 31 March 2021 is 762, compared to 759 as of 31 December 2020.

As of 31 March 2021, the Issuer is in compliance with the Overcollateralisation Tests and the Interest Coverage Tests.

#### Project Specific Developments

#### **COVID-19 Pandemic Update**

To date, all projects within the Portfolio remain operational and performing. Oil prices have generally improved and are on an upward trend since year-end 2020. We continue to closely monitor and assess the potential impacts of the global COVID-19 pandemic on the Portfolio.

Based on the outstanding principal value of the loans within the Portfolio as of 31 March 2021:

- About 30% of the outstanding principal value benefits from an investment grade rated MFI or ECA guarantee or insurance against the corresponding Obligor's payment default;
- About 46% of the outstanding principal value are entitled to contracted availability Take or Pay/Take and Pay based tariffs from state owned or investment-grade offtakers;
- About 24% of the outstanding principal value are subject to output or price risk, of which each project's dynamics and financing structure have certain built in buffers to weather short term downturns.

### **B. Country and Sector Developments**

Moody's has affirmed the sovereign rating of Vietnam at "Ba3" and revised the outlook from negative to positive. Similarly, Moody's has affirmed the sovereign rating of Mongolia at "B3" and revised the outlook from negative to stable.

Meanwhile, the sovereign ratings of Oman, India and Saudi Arabia have remained under negative outlook by Moody's.



### Manager's Update as of 31-Mar-2021 (2 / 2)

In terms of oil price movements, market participants are cautiously optimistic about energy demand with the projected economic recovery of certain markets.

However, short term price fluctuations are expected due to demand concerns with parts of Europe remaining under lockdown as well as the decision of OPEC+ to increase production in the months from May to July 2021. Brent price stood at US\$63.26/bbl as of 11 April 2021, an increase from US\$51.80 as of 31 December 2020 (Source: Bloomberg – CO1:COM).

As mentioned above, we are monitoring all affected sectors closely as events can evolve quickly, but the projects' dynamics and financing structure have certain built in buffers to weather short term downturns



# Portfolio Details as of 31-Mar-2021 (1 / 3)

No.	ID	Facilities	Tranche Type	Participation	Sector	Location of Project	Location of Risk	Status	PF Infrastructure Obligation	Original Par Amount (US\$m)	Outstanding Par Amount (US\$m)	Expected Maturity (Year)
1		Sembcorp Salalah Power and Water Company SAOC	Commercial Tranche	No	Conventional Power & Water	Oman	Oman	Operational	Yes	20.0	13.7	2026
2	488137	Shamal Az-Zour Al-Oula For the Building, Execution, Operation, Management and Maintenance Of the First Phase of Az-Zour Power Plant K.S.C.	Commercial Tranche	No	Conventional Power & Water	Kuwait	Kuwait	Operational	Yes	20.0	18.0	2036
3	488128	Sharqiyah Desalination Company S.A.O.G.	Commercial Tranche	No	Conventional Power & Water	Oman	Oman	Operational	Yes	19.0	15.9	2033
4	488126	Karpowership Indonesia 14 DMCC	Commercial Tranche	No	Conventional Power & Water	Indonesia	Indonesia	Operational	Yes	15.0	6.0	2022
5	487719	Jubail Water and Power Company	Commercial Tranche	No	Conventional Power & Water	Saudi Arabia	Saudi Arabia	Operational	Yes	15.0	12.6	2029
		Summit Meghnaghat Power Company Limited	Commercial Tranche	No	Conventional Power & Water	Bangladesh	Bangladesh	Operational	Yes	10.0	2.4	2021
		Al Batinah Power Company S.A.O.G	Commercial Tranche	No	Conventional Power & Water	Oman	Oman	Operational	Yes	5.0	4.8	2028
		Al Suwadi Power Company S.A.O.G	Commercial Tranche	No	Conventional Power & Water	Oman	Oman	Operational	Yes	5.0	4.8	2028
		Australia Pacific LNG Processing Pty Limited	Commercial Tranche	No	Integrated LNG	Australia	Australia	Operational	Yes	25.0	15.5	2028
		Star Energy Geothermal (Salak-Darajat) B.V.	Commercial Tranche	No	Renewable Power	Indonesia	Indonesia	Operational	Yes	25.0	-	-
11	487528	BW Pavilion Leeara Pte. Ltd.	Commercial Tranche	No	Energy Shipping	Singapore	Singapore	Operational	Yes	8.6	7.3	2027
12	487603	BW Pavilion Vanda Pte. Ltd.	Commercial Tranche	No	Energy Shipping	Singapore	Singapore	Operational	Yes	8.6	7.3	2027
13	487708	Pan Americas LNG Transportation Company Limited	Commercial Tranche	No	Energy Shipping	China	China	Operational	Yes	5.0	4.6	2030
14	487712	Pan Asia LNG Transportation Company Limited	Commercial Tranche	No	Energy Shipping	China	China	Operational	Yes	5.0	4.6	2029
15	487631	Petrofac FPF005 Limited	Commercial Tranche	No	Other Oil & Gas	Malaysia	Malaysia	Operational	Yes	11.5	-	-
16	487629	Petrofac FPF003 Limited	Commercial Tranche	No	Other Oil & Gas	Thailand	Thailand	Operational	Yes	2.5	-	-
17	487605	PT Hoegh LNG Lampung	Commercial Tranche	No	Gas Infrastructure	Indonesia	Indonesia	Operational	Yes	3.0	1.8	2021
18	482283	Project A	K-Sure Covered	Yes	Conventional Power & Water	Southeast Asia	North Asia	Operational	No	15.0	12.5	2031
19	482281	Project A	KEXIM Covered	Yes	Conventional Power & Water	Southeast Asia	North Asia	Operational	No	10.0	8.3	2031



# Portfolio Details as of 31-Mar-2021 (2 / 3)

No.	ID	Facilities	Tranche Type	Participation	Sector	Location of Project	Location of Risk	Status	PF Infrastructure Obligation	Original Par Amount (US\$m)	Outstanding Par Amount (US\$m)	Expected Maturity (Year)
20	484408	Project B	KEXIM Covered	Yes	Conventional Power & Water	Middle East	North Asia	Operational	Yes	10.0	7.8	2032
21	482270	Project C	K-Sure Covered	Yes	Conventional Power & Water	Southeast Asia	North Asia	Operational	Yes	4.0	-	-
			K-Sure Uncovered				Southeast Asia			1.0	-	
22	487980	Project D	Commercial Tranche	Yes	Integrated LNG	Oceania	Oceania	Operational	Yes	20.0	-	-
23	487615	Project D	KEXIM Covered	Yes	Integrated LNG	Oceania	North Asia	Operational	Yes	5.0	-	-
24	487613	Project D	Euler Hermes Covered	Yes	Integrated LNG	Oceania	Europe	Operational	Yes	13.8	-	-
			Euler Hermes Uncovered				Oceania			0.7	-	
25	487609	Project D	Atradius Covered	Yes	Integrated LNG	Oceania	Europe	Operational	Yes	5.0	-	-
26	482379	Project E	Commercial Tranche	Yes	Integrated LNG	Oceania	Oceania	Operational	Yes	25.0	16.2	2024
27	482491	Project F	Commercial Tranche 1	Yes	Renewable Power	South Asia	South Asia	Operational	Yes	10.0	7.3	2024
28	487623	Project F	Commercial Tranche 2	Yes	Renewable Power	South Asia	South Asia	Operational	Yes	5.0	2.0	2023
29	487722	Project G	NEXI Covered	Yes	Renewable Power	Middle East	North Asia	Operational	Yes	9.0	7.7	2033
			NEXI Uncovered				Middle East			1.0	0.9	
30	487628	Project H	Commercial Tranche	Yes	Metals & Mining	Oceania	Oceania	Operational	Yes	20.0	-	-
31	487970	Project I	MIGA NHSFO Covered	Yes	Transportation Infrastructure	Southeast Asia	Suprasovereign	Operational	No	26.0	20.8	2029
32	487625	Project J	Sinosure Covered	Yes	Transportation Infrastructure	South Asia	North Asia	Operational	No	9.5	7.8	2032
			Sinosure Uncovered				South Asia			0.5	0.4	
33	487982	Project K	ECGD Covered	Yes	Other Oil & Gas	Southeast Asia	Europe	Operational	Yes	7.9	6.9	2029
34	487607	Project L	K-Sure Covered	Yes	Gas Infrastructure	Southeast Asia	North Asia	Operational	Yes	11.4	7.4	2026
			K-Sure Uncovered				Southeast Asia			0.6	0.4	



# Portfolio Details as of 31-Mar-2021 (3 / 3)

No.	ID	Facilities	Tranche Type	Participation	Sector	Location of Project	Location of Risk	Status	PF Infrastructure Obligation	Original Par Amount (US\$m)	Outstanding Par Amount (US\$m)	
35	488135	Project M	IFC B Loan	No	Renewable Power	Southeast Asia	Southeast Asia	Operational	Yes	10.0	7.6	2027
36	487974	Project N	IFC B Loan	No	Metals & Mining	North Asia	North Asia	In Construction	Yes	21.3	21.1	2027
37	487976	Project N	MIGA PRI Covered	No	Metals & Mining	North Asia	North Asia	In Construction	Yes	12.6	12.5	2027
			MIGA PRI Uncovered				North Asia			0.7	0.7	
										458.0	267.4	

### **Credit Events as of 31-Mar-2021**

Issuer	Tranche	CCY	Date Assigned as	Market Value	Market Price	Current Notional
			Defaulted Obligation	(US\$)		Amount
						(US\$)

\*\*NOTHING TO REPORT\*\*



## Amortisations/Prepayments between 30-Dec-2020 and 31-Mar-2021

Amortisation Date	Issuer	Facility	CCY	Amortisation Amount (US\$)
30-Dec-2020	SHARQIYAH DESALINATION COMPANY S.A.O.G.	COMMERCIAL	USD	547,993.6
31-Dec-2020	Project F	USD 110MN ECB FACILITY DTD 13/11/14	USD	792,054.3
31-Dec-2020	BW Pavilion Leeara Pte. Ltd.	TRANCHE A LOAN	USD	117,572.8
31-Dec-2020	BW Pavilion Vanda Pte. Ltd.	TRANCHE A	USD	117,572.8
15-Jan-2021	Project G	NEXI COVERED	USD	351,998.4
19-Jan-2021	KARPOWERSHIP INDONESIA 14 DMCC	COMMERCIAL	USD	1,939,768.3
19-Jan-2021	SUMMIT MEGHNAGHAT POWER COMPANY LIMITED	SCB FACILITY	USD	752,445.5
29-Jan-2021	Project A	KEXIM Covered Facility	USD	416,666.7
29-Jan-2021	Project A	K-Sure Covered Facility	USD	625,000.0
26-Feb-2021	SHAMAL AZ-ZOUR AL-OULA	COMMERCIAL	USD	175,709.8
08-Mar-2021	Project I	MIGA NHFSO	USD	1,300,000.0
15-Mar-2021	Project M	IFC B LOAN	USD	237,159.2
22-Mar-2021	PAN AMERICAS LNG TRANSPORTATION COMPANY LIMITED	UNCOVERED PAN AMERICAS	USD	40,554.2
22-Mar-2021	PAN ASIA LNG TRANSPORTATION COMPANY LIMITED	UNCOVERED PAN ASIA	USD	41,429.5
29-Mar-2021	PT HOEGH LNG LAMPUNG	FRSU	USD	107,719.8
29-Mar-2021	Project L	K-SURE TRANCHE	USD	383,207.2
31-Mar-2021	Project F	USD 110MN ECB FACILITY DTD 13/11/14	USD	396,027.2
31-Mar-2021	Project B	K-EXIM FACILITY	USD	383,824.1
31-Mar-2021	BW Pavilion Leeara Pte. Ltd.	TRANCHE A LOAN	USD	117,572.8
31-Mar-2021	BW Pavilion Vanda Pte. Ltd.	TRANCHE A	USD	117,572.8
31-Mar-2021	Project F	ECB Facility (Bakhrani)	USD	546,014.3
31-Mar-2021	JUBAIL WATER AND POWER COMPANY	COMMERCIAL	USD	435,693.0



## Amortisations/Prepayments between 30-Dec-2020 and 31-Mar-2021

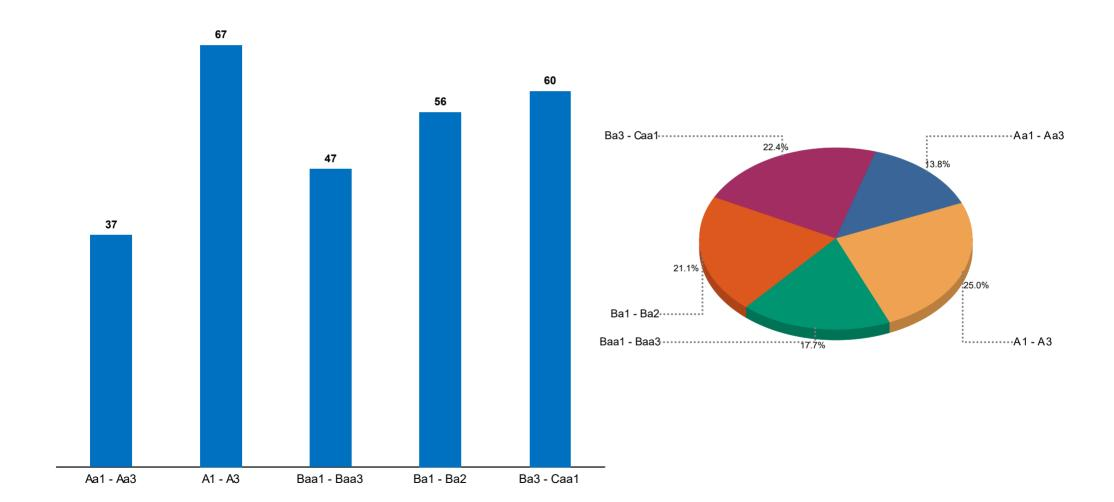
Amortisation Date	Issuer	Facility	CCY	Amortisation Amount (US\$)
31-Mar-2021	AUSTRALIA PACIFIC LNG PROCESSING PTY LIMITED	COMMERCIAL	USD	1,176,000.0
31-Mar-2021	SEMBCORP SALALAH POWER AND WATER COMPANY SAOC	COMMERCIAL	USD	1,133,922.5
Total				12,253,478.3

## **Account Balance as of 31-Mar-2021**

Account Name	Principal	Interest	Others	Total
Fixed Deposit (P) Account	7,373,941.2	-	-	7,373,941.2
Fixed Deposit (I) Account	-	1,308,129.7	-	1,308,129.7
Principal Account	572,910.7	11.4	-	572,922.1
Interest Account	-	122,687.2	-	122,687.2
Reserve Account	-	4.0	47,116.0	47,120.0
Payment Account	<del>-</del>	-	-	-
Collection Account	1,846,838.4	311,098.5	-	2,157,936.9
Cash in Transit	2,459,788.0	399,932.7	-	2,859,720.7
Total	12,253,478.3	2,141,863.5	47,116.0	14,442,457.8

### **Credit Estimate Distribution as of 31-Mar-2021**

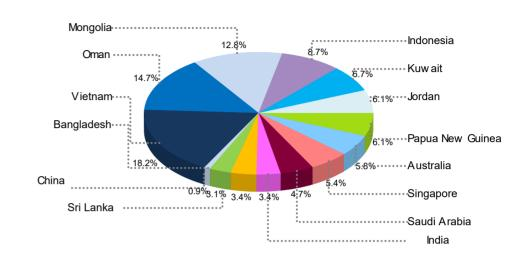
### Moody's Credit Estimates Breakdown (US\$m)



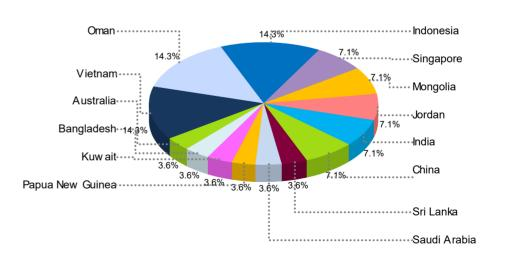
## Country of Project as of 31-Mar-2021

Country where project is located	Aggregate par Amount outstanding (US\$m)	% of Total Aggregate Par Amount oustanding in Portfolio	Number of Loans	% of Loans
Vietnam	48.6	18.2%	4	14.3%
Oman	39.2	14.7%	4	14.3%
Mongolia	34.3	12.8%	2	7.1%
Indonesia	23.2	8.7%	4	14.3%
Kuwait	18.0	6.7%	1	3.6%
Jordan	16.3	6.1%	2	7.1%
Papua New Guinea	16.2	6.1%	1	3.6%
Australia	15.5	5.8%	1	3.6%
Singapore	14.5	5.4%	2	7.1%
Saudi Arabia	12.6	4.7%	1	3.6%
India	9.2	3.4%	2	7.1%
China	9.2	3.4%	2	7.1%
Sri Lanka	8.2	3.1%	1	3.6%
Bangladesh	2.4	0.9%	1	3.6%
Total	267.4	100.0%	28	100.0%

### By Value %



By Loan %

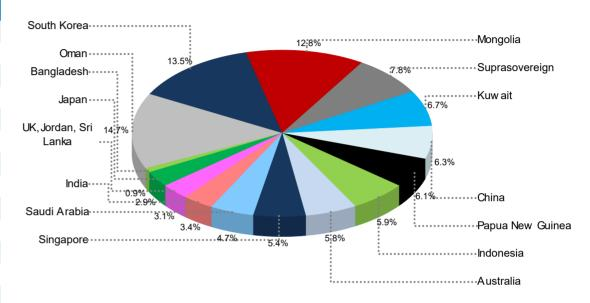




## Country of Risk as of 31-Mar-2021

Region / country based on ultimate source of payment risk located	Aggregate Par amount outstanding (US\$m)	% of Aggregate Par Amount outstanding in Portfolio
Oman	39.2	14.7%
South Korea	36.0	13.5%
Mongolia	34.3	12.8%
Suprasovereign	20.8	7.8%
Kuwait	18.0	6.7%
China	17.0	6.3%
Papua New Guinea	16.2	6.1%
Indonesia	15.8	5.9%
Australia	15.5	5.8%
Singapore	14.5	5.4%
Saudi Arabia	12.6	4.7%
India	9.2	3.4%
Japan	7.7	2.9%
UK	6.9	2.6%
Bangladesh	2.4	0.9%
Jordan	0.9	0.3%
Sri Lanka	0.4	0.2%
Total	267.4	100.0%

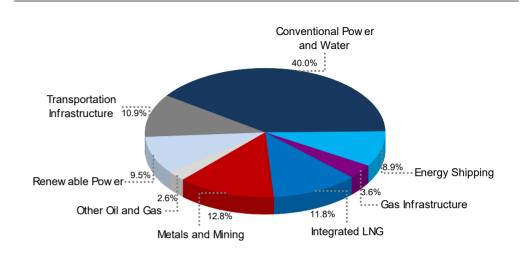
### By Value %



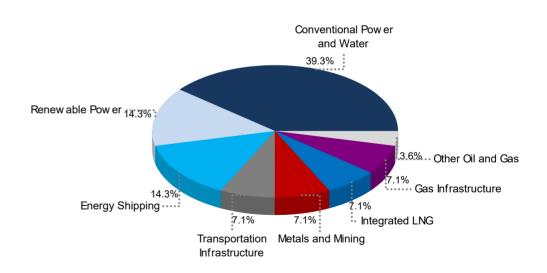
### Sector Breakdown as of 31-Mar-2021

Sector	Aggregate Par Amount outstanding (US\$m)	% of Total Aggregate Par Amount outstanding in Portfolio	Number of Loans	% of Loans
Conventional Power and Water	106.8	40.0%	11	39.3%
Metals and Mining	34.3	12.8%	2	7.1%
Integrated LNG	31.7	11.8%	2	7.1%
Transportation Infrastructure	29.0	10.9%	2	7.1%
Renewable Power	25.3	9.5%	4	14.3%
Energy Shipping	23.7	8.9%	4	14.3%
Gas Infrastructure	9.6	3.6%	2	7.1%
Other Oil and Gas	6.9	2.6%	1	3.6%
	267.4	100.0%	28	100%

### By Value %



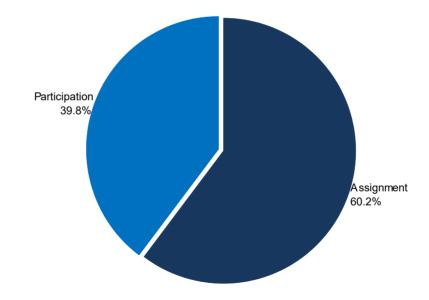
### By Loan %





# Assignment Vs. Participation as of 31-Mar-2021

	Direct Assignments			Participation		
Туре	Number of Loans	Aggregate par amount outstanding (US\$m)	Percentage of Aggregate par amount outstanding portfolio	Number of Loans	Aggregate par amount outstanding (US\$m)	Percentage of Aggregate par amount outstanding portfolio
Loans that are supported by multilateral financial institutions	3	41.9	15.7%	1	20.8	7.8%
Loans that are supported by export credit agencies	0	0.0	0.0%	7	60.1	22.5%
Other Loans	14	119.2	44.6%	3	25.4	9.5%
Total	17	161.1	60.2%	11	106.3	39.8%



### Risk Retention as of 31-Mar-2021

### **Confirmation by the Manager:**

- Clifford Capital Pte. Ltd. continues to hold the Retention Notes; and
- It has not sold, hedged or otherwise mitigated its credit risk under or associated with the Retention Notes or the underlying portfolio of Collateral Obligations, except to the extent permitted in accordance with the EU Retention Requirements.