## **Investor Report**

**Bayfront Infrastructure Capital Pte. Ltd.** 



CLIFFORD CAPITAL Deutsche Bank

30 September 2020

Collateral Manager:Clifford Capital Pte. Ltd.Closing Date:31 Jul 2018Trustee:DB International Trust (Singapore) LimitedNext Payment Date:11 Jan 2021

# **Disclaimer**

All information contained in this document (including statements of opinion and expectation, if any)(the "Information") is provided as general information to holders (the "Noteholders") of US\$320,600,000 Class A Notes due 2038 ("Class A Notes"), US\$72,600,000 Class B Notes due 2038 ("Class C Notes", and together with the Class A Notes and the Class B Notes, the "Notes") issued by Bayfront Infrastructure Capital Pte. Ltd. (the "Issuer")

This document is intended for the Noteholders only.

None of Clifford Capital Pte. Ltd. (in its capacity as the Sponsor), the Issuer, any entity owned by or affiliated to the Sponsor or the Issuer, or any of their respective directors, officers, employees, representatives, advisors and agents (all of the foregoing collectively, the "Issuer Group"), Clifford Capital Pte. Ltd. (in its capacity as the Collateral Manager), and Deutsche Bank AG, Singapore Branch in its capacity as Transaction Administrator, nor any person who controls any of them nor any director, officer, employee, representative, advisor nor agent or affiliate of any such person (collectively with the Collateral Manager and the Transaction Administrator, the "Services Providers") makes any representation or warranty with respect to the accuracy or completeness of any information or idea contained in this document or is under any obligation to update this document, correct any inaccuracies, provide the Noteholders with access to any additional material or notify the Noteholders of any change in the Information and each of them reserves the right to amend or replace the same at any time upon their sole discretion.

Information contained in this document regarding the Portfolio has been prepared on the basis of information and reports received from the Facility Agents. None of the Information in this document regarding the Portfolio has been prepared, reviewed or approved by any of the Facility Agents, or any of their affiliates. None of the Issuer, the Issuer Group, the Services Providers, or any other person has received any representation, warranty or other assurance with respect to the quality of such Information, or has otherwise independently verified such Information or determined the accuracy or completeness of such Information. Accordingly, the Noteholders should not place undue reliance on such Information.

Nothing contained in the Information is, or shall be relied upon as a promise or representation as to the past or future performance of the Issuer, the Issuer Group, or the Portfolio. The Information may include certain statements, estimates and projections with respect to the anticipated future and financial and operating performance of the Issuer, the Issuer Group, or the Portfolio that should not be regarded as an indication of the future performance or results of the Issuer, the Issuer Group or the Portfolio. Certain information and data used in preparing this document may have been obtained from various external sources, and have not been or cannot be, verified. Such information and data, any illustrative models or additional evaluation material and any tests applied and included in this document may reflect significant assumptions and judgments which may or may not prove to be correct and there can be no assurance that any estimates or assessments will be realised.

This document is not intended to be exhaustive and does not purport to contain all the information that the Noteholders may require. Information shall be not be regarded by the Noteholders as a substitute for the exercise of their own judgment and each Noteholder should conduct its own investigation and analyses of Information contained in this document and rely on its own examination of the aspects of the transaction. The Noteholders should not construe any of the contents herein as advice relating to business, financial, legal, taxation or investment matters and are advised to consult their own business, financial, legal, taxation and other advisors and observe all applicable laws and regulations of any relevant jurisdiction.

This document is for the purposes of information only and is not and does not constitute or form part of, and is not made in connection with, any offer, invitation or recommendation to sell or issue, or any invitation or solicitation of any offer to subscribe for or purchase any securities of any entity by any person including, without limitation, in any jurisdiction in which it is unlawful to make such offer, solicitation or sale, and neither this document nor anything contained in it shall form the basis of, or be relied upon in connection with, any contract or investment decision.

In particular, this document does not constitute an offer of securities for sale in the United States or any other jurisdiction where it is unlawful to do so. The Notes described herein have not been, and will not be, registered under the Securities Act or the securities laws of any state of the United States or other jurisdiction. The Notes may not be offered or sold or otherwise transferred within the United States or to, or for the account or benefit of a U.S. person.

None of the Issuer, the Issuer Group or the Services Providers shall have any liability for any loss or damage (direct or indirect) suffered by any Noteholder or any other prospective purchasers or persons on any account of their use of, any errors therein or reliance on any representations (express or implied) contained in, or any omissions from this document or any information transmitted orally, in writing, electronically or in any other form or the distribution and / or possession of any Information in this document to the Noteholder or prospective purchasers or persons in the course of its investigation and evaluation of the Issuer, the Portfolio or the Notes.

This document and the information contained herein is solely for the use of the person it is addressed to and its professional advisors. Release, transmission, distribution or reproduction, directly or indirectly, to any other person is prohibited.



# Summary

Summary Liabilities	Balance (US\$)	All in Rate (%)	Spread (bps)	Expected Interest (US\$)	Moody's Original	s Rating Current
Class A	178,554,975.1	1.80338	145	1,645,790.4	Aaa(sf)	Aaa(sf)
Class B	72,600,000.0	2.30338	195	854,707.5	Aa3(sf)	Aa2(sf)
Class C	19,000,000.0	3.50338	315	340,217.1	Baa3(sf)	Baa2(sf)
Sub Note	45,800,000.0		N/A			
Total	315,954,975.1			2,840,715.1		

LIBOR (6 months)	0.35338%
Next Payment Date	11-January-2021

## Assets US\$

#### Adjusted Collateral Principal Amount

CONFIDENTIAL

Balance in Principal Account and Principal Fixed Deposit Account	11,554,179.8
Aggregate Balance of Caa Excess	0.0
Aggregate Balance of Long Dated Obligations	0.0
Aggregate Balance of Defaulted Obligations	0.0
Aggregate Principal Balance of Collateral Obligations (other than Caa Excess Obligations, Defaulted Obligations or Long Dated Collateral Obligations)	304,400,795.3

## **Test Results Summary**

Total	4	0
Overcollateralization Tests	2	0
Interest Coverage Tests	2	0
Test Type	Pass	Fail



# **Coverage Tests as of 30-Sep-2020**

Test Number	Test Description	Test Description Max/Min 1		CurrentAdjusted Collateral PrincipalResultAmount / Interest Coverage(A/B)Amount (A)		Principal Amount Outstanding for Relevant Classes of Notes / Scheduled Interest Payments on Relevant Classes of Notes (B)	Previous Result <sup>1</sup>	Pass / Fail
1	Class A/B Overcollateralization Test	Minimum	111.5%	125.8%	315,954,975.1	251,154,975.1	120.3%	Pass
2	Class C Overcollateralization Test Minimum		106.6%	117.0%	315,954,975.1	270,154,975.1	113.5%	Pass
3	Class A/B Interest Coverage Test	Minimum	110.0%	173.1%	4,328,751.7	2,500,498.0	144.2%	Pass
4	Class C Interest Coverage Test Minimu		105.0%	152.4%	4,328,751.7	2,840,715.1	132.7%	Pass

<sup>1</sup> As of 30 June 2020



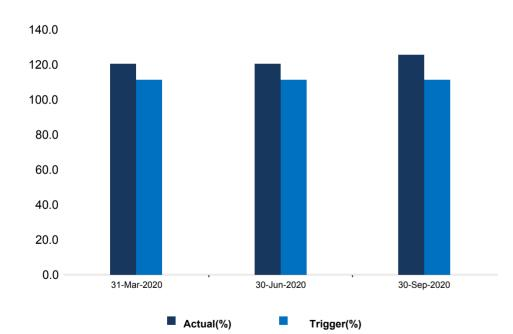
## **Overcollateralization Test History as of 30-Sep-2020**

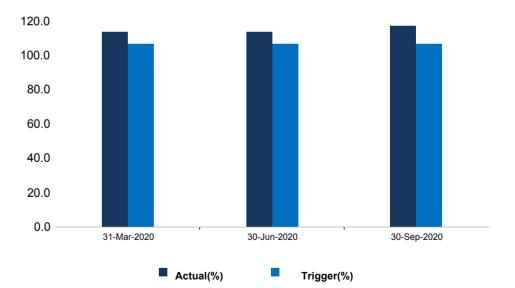
## **Class A/B Overcollateralization Test**

Test Description									
Date	Actual	Trigger	Headroom	Result					
30-Sep-2020	125.8%	111.5%	14.3%	Pass					
30-Jun-2020	120.3%	111.5%	8.8%	Pass					
31-Mar-2020	120.3%	111.5%	8.8%	Pass					

#### **Class C Overcollateralization Test**

Test Description										
Date	Actual	Trigger	Headroom	Result						
30-Sep-2020	117.0%	106.6%	10.4%	Pass						
30-Jun-2020	113.5%	106.6%	6.9%	Pass						
30-Mar-2020	113.5%	106.6%	6.9%	Pass						







140.0

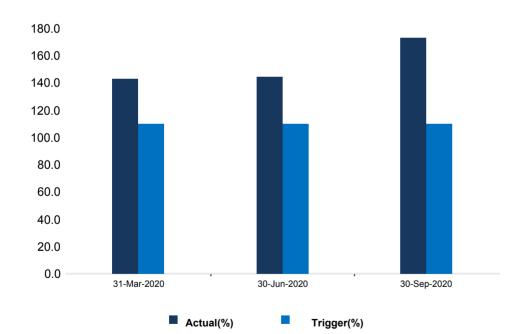
## **Interest Coverage Test History as of 30-Sep-2020**

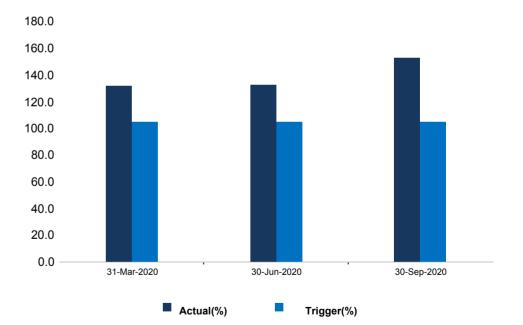
#### Class A/B Interest Coverage Test

Test Description									
Date	Actual	Trigger	Headroom	Result					
30-Sep-2020	173.1%	110.0%	63.1%	Pass					
30-Jun-2020	144.2%	110.0%	34.2%	Pass					
31-Mar-2020	143.1%	110.0%	33.1%	Pass					

#### **Class C Interest Coverage Test**

Test Description									
Date	Actual	Trigger	Headroom	Result					
30-Sep-2020	152.4%	105.0%	47.4%	Pass					
30-Jun-2020	132.7%	105.0%	27.7%	Pass					
30-Mar-2020	131.7%	105.0%	26.7%	Pass					







## A. Material Credit Updates

## Overall Portfolio Update

The Weighted Average Rating Factor ("WARF") of the Portfolio as of 30 September 2020 is 841, compared to 729 as of 30 June 2020. The increase in WARF is primarily due to the downgrade in credit estimates of four Obligors during the quarter, corresponding to Moody's downgrade of the sovereign rating of the country of these Obligors in the past year.

It is expected that there would be a full prepayment by one of the Obligors by end October 2020. If this prepayment is completed, the pro forma WARF of the Portfolio by end October 2020 would improve to 772.

As of 30 September 2020, the Issuer is in compliance with the Overcollateralisation Tests and the Interest Coverage Tests.

## Project Specific Development

## **COVID-19 Pandemic Update**

To date, all projects within the Portfolio remain operational and we are not aware of any immediate material financial impacts to any of the Obligors. We continue to closely monitor and assess the potential impacts the global COVID-19 pandemic as well as the lower oil prices have on the Portfolio.

We have been informed that the offtaker for Project B has withheld 25% of its monthly payment to the Obligor due to the COVID-19 situation and this is expected to continue until 1Q 2021. However, this is not expected to have an impact on the Obligor's ability to meet its scheduled debt service. This facility also benefits from a KEXIM cover that insures lenders against 100% of any payment default from the Obligor.

Based on the outstanding principal value of the loans within the Portfolio as of 30 September 2020:

- About 27% of the outstanding principal value benefits from an investment grade rated MFI or ECA guarantee or insurance against the corresponding Obligor's payment default;
- About 50% of the outstanding principal value are entitled to contracted availability Take or Pay/Take and Pay based tariffs from state owned or investment-grade offtakers;
- About 23% of the outstanding principal value are subject to output or price risk, of which each project's dynamics and financing structure have certain built in buffers to weather short term downturns.





## **B. Country and Sector Developments**

Moody's has downgraded the sovereign rating of Kuwait and Sri Lanka from "Aa2" to "A1" and from "B2" to Caa1" respectively within the third quarter of 2020. The outlook for these ratings has changed to stable.

The sovereign ratings of Oman, Mongolia, India, Saudi Arabia, United Kingdom and Vietnam have remained under negative outlook by Moody's while the sovereign ratings of China and Singapore have been reaffirmed with no change in sovereign rating or outlook.

As mentioned above, we are monitoring all affected sectors closely as events can evolve quickly, but the higher risk projects' dynamics and financing structure have certain built in buffers to weather short term downturns.



# Portfolio Details as of 30-Sep-2020 (1 / 3)

No.	ID	Facilities	Tranche Type	Participation	Sector	Location of Project	Location of Risk	Status	PF Infrastructure Obligation	Original Par Amount (US\$m)	Outstanding Par Amount (US\$m)	Expected Maturity (Year)
1	487993	Sembcorp Salalah Power and Water Company SAOC	Commercial Tranche	No	Conventional Power & Water	Oman	Oman	Operational	Yes	20.0	14.8	2026
2	488137	Shamal Az-Zour Al-Oula For the Building, Execution, Operation, Management and Maintenance Of the First Phase of Az-Zour Power Plant K.S.C.	Commercial Tranche	No	Conventional Power & Water	Kuwait	Kuwait	Operational	Yes	20.0	18.3	2036
3	488128	Sharqiyah Desalination Company S.A.O.G.	Commercial Tranche	No	Conventional Power & Water	Oman	Oman	Operational	Yes	19.0	16.4	2033
4	488126	Karpowership Indonesia 14 DMCC	Commercial Tranche	No	Conventional Power & Water	Indonesia	Indonesia	Operational	Yes	15.0	7.9	2022
5	487719	Jubail Water and Power Company	Commercial Tranche	No	Conventional Power & Water	Saudi Arabia	Saudi Arabia	Operational	Yes	15.0	13.1	2029
6	488132	Summit Meghnaghat Power Company Limited	Commercial Tranche	No	Conventional Power & Water	Bangladesh	Bangladesh	Operational	Yes	10.0	4.0	2021
7	487621	Al Batinah Power Company S.A.O.G	Commercial Tranche	No	Conventional Power & Water	Oman	Oman	Operational	Yes	5.0	4.8	2028
8	487619	Al Suwadi Power Company S.A.O.G	Commercial Tranche	No	Conventional Power & Water	Oman	Oman	Operational	Yes	5.0	4.9	2028
		Australia Pacific LNG Processing Pty Limited	Commercial Tranche	No	Integrated LNG	Australia	Australia	Operational	Yes	25.0	16.6	2028
10	488130	Star Energy Geothermal (Salak-Darajat) B.V.	Commercial Tranche	No	Renewable Power	Indonesia	Indonesia	Operational	Yes	25.0	20.1	2021
11	487528	BW Pavilion Leeara Pte. Ltd.	Commercial Tranche	No	Energy Shipping	Singapore	Singapore	Operational	Yes	8.6	7.5	2027
12	487603	BW Pavilion Vanda Pte. Ltd.	Commercial Tranche	No	Energy Shipping	Singapore	Singapore	Operational	Yes	8.6	7.5	2027
13	487708	Pan Americas LNG Transportation Company Limited	Commercial Tranche	No	Energy Shipping	China	China	Operational	Yes	5.0	4.7	2030
14	487712	Pan Asia LNG Transportation Company Limited	Commercial Tranche	No	Energy Shipping	China	China	Operational	Yes	5.0	4.7	2029
15	487631	Petrofac FPF005 Limited	Commercial Tranche	No	Other Oil & Gas	Malaysia	Malaysia	Operational	Yes	11.5	-	-
16	487629	Petrofac FPF003 Limited	Commercial Tranche	No	Other Oil & Gas	Thailand	Thailand	Operational	Yes	2.5	-	-
17	487605	PT Hoegh LNG Lampung	Commercial Tranche	No	Gas Infrastructure	Indonesia	Indonesia	Operational	Yes	3.0	2.0	2021
18	482283	Project A	K-Sure Covered	Yes	Conventional Power & Water	Southeast Asia	North Asia	Operational	No	15.0	13.1	2031
19	482281	Project A	KEXIM Covered	Yes	Conventional Power & Water	Southeast Asia	North Asia	Operational	No	10.0	8.8	2031



# Portfolio Details as of 30-Sep-2020 (2 / 3)

No.	ID	Facilities	Tranche Type	Participation	Sector	Location of Project	Location of Risk	Status	PF Infrastructure Obligation	Original Par Amount (US\$m)	Outstanding Par Amount (US\$m)	Expected Maturity (Year)
20	484408	Project B	KEXIM Covered	Yes	Conventional Power & Water	Middle East	North Asia	Operational	Yes	10.0	8.2	2032
21	482270	Project C	K-Sure Covered	Yes	Conventional Power & Water	Southeast Asia	North Asia	Operational	Yes	4.0	-	-
			K-Sure Uncovered				Southeast Asia			1.0	-	
22	487980	Project D	Commercial Tranche	Yes	Integrated LNG	Oceania	Oceania	Operational	Yes	20.0	-	-
23	487615	Project D	KEXIM Covered	Yes	Integrated LNG	Oceania	North Asia	Operational	Yes	5.0	-	-
24	487613	Project D	Euler Hermes Covered	Yes	Integrated LNG	Oceania	Europe	Operational	Yes	13.8	-	-
			Euler Hermes Uncovered				Oceania			0.7	-	
25	487609	Project D	Atradius Covered	Yes	Integrated LNG	Oceania	Europe	Operational	Yes	5.0	-	-
26	482379	Project E	Commercial Tranche	Yes	Integrated LNG	Oceania	Oceania	Operational	Yes	25.0	18.1	2024
27	482491	Project F	Commercial Tranche 1	Yes	Renewable Power	South Asia	South Asia	Operational	Yes	10.0	8.5	2024
28	487623	Project F	Commercial Tranche 2	Yes	Renewable Power	South Asia	South Asia	Operational	Yes	5.0	2.5	2023
29	487722	Project G	NEXI Covered	Yes	Renewable Power	Middle East	North Asia	Operational	Yes	9.0	8.0	2033
			NEXI Uncovered				Middle East			1.0	0.9	
30	487628	Project H	Commercial Tranche	Yes	Metals & Mining	Oceania	Oceania	Operational	Yes	20.0	-	-
31	487970	Project I	MIGA NHSFO Covered	Yes	Transportation Infrastructure	Southeast Asia	Suprasovereign	Operational	No	26.0	22.1	2029
32	487625	Project J	Sinosure Covered	Yes	Transportation Infrastructure	South Asia	North Asia	Operational	No	9.5	8.2	2032
			Sinosure Uncovered				South Asia			0.5	0.4	
33	487982	Project K	ECGD Covered	Yes	Other Oil & Gas	Southeast Asia	Europe	Operational	Yes	7.9	7.2	2029
34	487607	Project L	K-Sure Covered	Yes	Gas Infrastructure	Southeast Asia	North Asia	Operational	Yes	11.4	8.1	2026
			K-Sure Uncovered				Southeast Asia			0.6	0.4	





# Portfolio Details as of 30-Sep-2020 (3 / 3)

No.	ID	Facilities	Tranche Type	Participation	Sector	Location of Project	Location of Risk	Status	PF Infrastructure Obligation		Outstanding Par Amount (US\$m)	
35	488135	Project M	IFC B Loan	No	Renewable Power	Southeast Asia	Southeast Asia	Operational	Yes	10.0	8.1	2036
36	487974	Project N	IFC B Loan	No	Metals & Mining	North Asia	North Asia	In Construction	Yes	21.3	21.3	2027
37	487976	Project N	MIGA PRI Covered	No	Metals & Mining	North Asia	North Asia	In Construction	Yes	12.6	12.6	2027
			MIGA PRI Uncovered				North Asia			0.7	0.7	
										458.0	304.4	



# Credit Events as of 30-Sep-2020

Issuer	Tranche	ССҮ	Date Assigned as Defaulted Obligation	Market Value (US\$)	Market Price	Current Notional Amount (US\$)
--------	---------	-----	--	------------------------	--------------	--------------------------------------

**\*\*NOTHING TO REPORT\*\*** 



## Amortisations/Prepayments between 01-Jul-2020 and 30-Sep-2020

Amortisation Date	Issuer	Facility	ССҮ	Amortisation Amount (US\$)
15-Jul-2020	Project G	NEXI COVERED	USD	222,029.8
15-Jul-2020	SUMMIT MEGHNAGHAT POWER COMPANY LIMITED	SCB FACILITY	USD	775,018.8
16-Jul-2020	KARPOWERSHIP INDONESIA 14 DMCC	COMMERCIAL	USD	1,854,934.0
29-Jul-2020	Project A	KEXIM Covered Facility	USD	416,666.7
29-Jul-2020	Project A	K-Sure Covered Facility	USD	625,000.0
26-Aug-2020	SHAMAL AZ-ZOUR AL-OULA	COMMERCIAL	USD	179,679.5
08-Sep-2020	Project I	MIGA NHFSO	USD	1,300,000.0
15-Sep-2020	Project M	IFC B LOAN	USD	230,818.0
21-Sep-2020	PAN AMERICAS LNG TRANSPORTATION COMPANY LIMITED	UNCOVERED PAN AMERICAS	USD	39,411.3
21-Sep-2020	PAN ASIA LNG TRANSPORTATION COMPANY LIMITED	UNCOVERED PAN ASIA	USD	40,263.3
29-Sep-2020	JUBAIL WATER AND POWER COMPANY	COMMERCIAL	USD	420,340.7
30-Sep-2020	Project F	USD 110MN ECB FACILITY DTD 13/11/14	USD	1,056,072.4
30-Sep-2020	Project B	K-EXIM FACILITY	USD	381,438.0
30-Sep-2020	BW Pavilion Leeara Pte. Ltd.	TRANCHE A LOAN	USD	117,572.8
30-Sep-2020	BW Pavilion Vanda Pte. Ltd.	TRANCHE A	USD	117,572.8
30-Sep-2020	PT HOEGH LNG LAMPUNG	FRSU	USD	107,719.8
30-Sep-2020	Project L	K-SURE TRANCHE	USD	383,207.2
30-Sep-2020	Project F	ECB Facility (Bakhrani)	USD	546,014.3
30-Sep-2020	AUSTRALIA PACIFIC LNG PROCESSING PTY LIMITED	COMMERCIAL	USD	1,122,000.0
30-Sep-2020	SEMBCORP SALALAH POWER AND WATER COMPANY SAOC	COMMERCIAL	USD	1,269,884.4



## Amortisations/Prepayments between 01-Jul-2020 and 30-Sep-2020

Amortisation Date	Issuer	Facility	CCY	Amortisation Amount (US\$)
30-Sep-2020	STAR ENERGY GEOTHERMAL (SALAK-DARAJAT)B.V.	SECURED TERM LOAN FACILITY	USD	348,536.2
Total				11,554,179.8



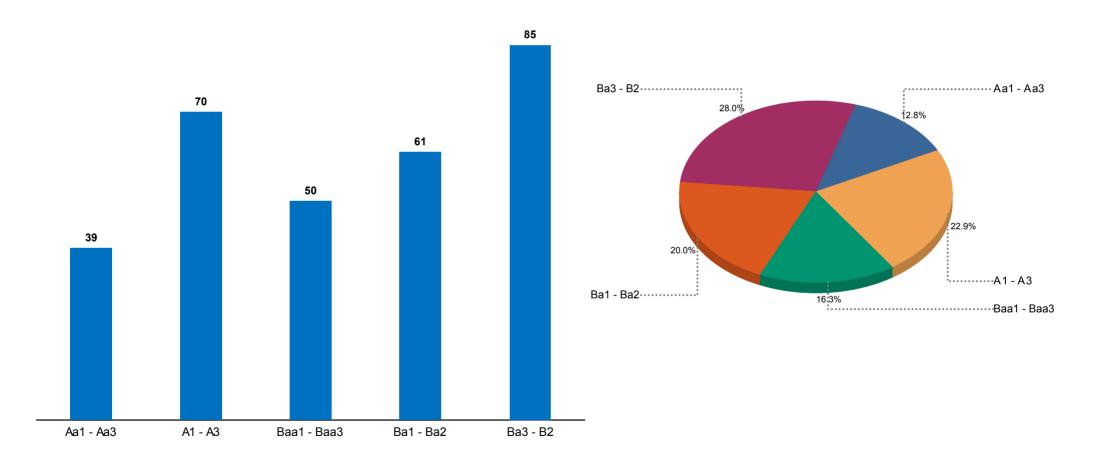
# Account Balance as of 30-Sep-2020

Account Name	Principal	Interest	Others	Total
Fixed Deposit (P) Account	5,683,821.4	-	-	5,683,821.4
Fixed Deposit (I) Account	-	1,554,255.2	-	1,554,255.2
Principal Account	-	4.1	-	4.1
Interest Account	-	1.7	-	1.7
Reserve Account	-	3.3	38,261.6	38,264.9
Payment Account	-	-	-	-
Collection Account	4,305,381.0	1,133,554.8	-	5,438,935.8
Cash in Transit	1,564,977.4	130,155.9	-	1,695,133.3
Total	11,554,179.8	2,817,975.0	38,261.6	14,410,416.4



# **Credit Estimate Distribution as of 30-Sep-2020**

Moody's Credit Estimates Breakdown (US\$m)

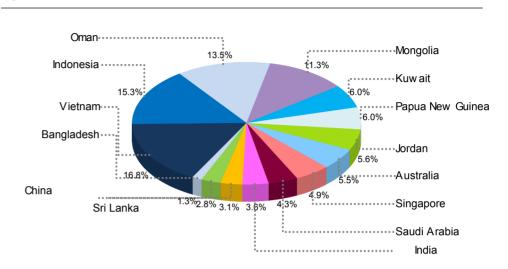




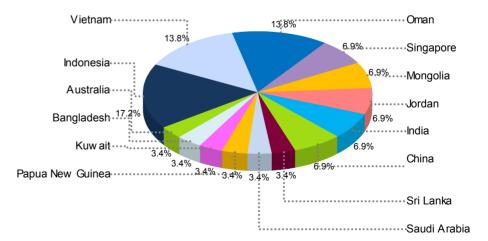
# **Country of Project as of 30-Sep-2020**

Country where project is located	Aggregate par Amount outstanding (US\$m)	% of Total Aggregate Par Amount oustanding in Portfolio	Number of Loans	% of Loans
Vietnam	51.2	16.8%	4	13.8%
Indonesia	46.7	15.3%	5	17.2%
Oman	41.0	13.5%	4	13.8%
Mongolia	34.5	11.3%	2	6.9%
Kuwait	18.3	6.0%	1	3.4%
Papua New Guinea	18.1	6.0%	1	3.4%
Jordan	17.1	5.6%	2	6.9%
Australia	16.6	5.5%	1	3.4%
Singapore	15.0	4.9%	2	6.9%
Saudi Arabia	13.1	4.3%	1	3.4%
India	11.0	3.6%	2	6.9%
China	9.3	3.1%	2	6.9%
Sri Lanka	8.6	2.8%	1	3.4%
Bangladesh	4.0	1.3%	1	3.4%
Total	304.4	100.0%	29	100.0%

#### By Value %



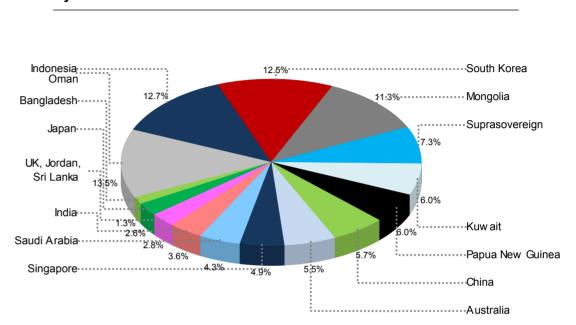
By Loan %



# Country of Risk as of 30-Sep-2020

Region / country based on ultimate source of payment risk located	Aggregate Par amount outstanding (US\$m)	% of Aggregate Par Amount outstanding in Portfolio
Oman	41.0	13.5%
Indonesia	38.5	12.7%
South Korea	38.2	12.5%
Mongolia	34.5	11.3%
Suprasovereign	22.1	7.3%
Kuwait	18.3	6.0%
Papua New Guinea	18.1	6.0%
China	17.5	5.7%
Australia	16.6	5.5%
Singapore	15.0	4.9%
Saudi Arabia	13.1	4.3%
India	11.0	3.6%
Japan	8.0	2.6%
UK	7.2	2.4%
Bangladesh	4.0	1.3%
Jordan	0.9	0.3%
Sri Lanka	0.4	0.1%
Total	304.4	100.0%

## By Value %

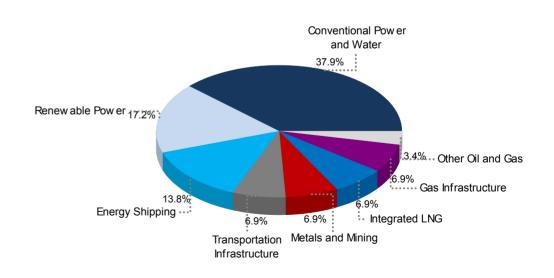


# Sector Breakdown as of 30-Sep-2020

Sector	Aggregate Par Amount outstanding (US\$m)	% of Total Aggregate Par Amount outstanding in Portfolio	Number of Loans	% of Loans
Conventional Power and Water	114.3	37.6%	11	37.9%
Renewable Power	48.0	15.8%	5	17.2%
Integrated LNG	34.8	11.4%	2	6.9%
Metals and Mining	34.5	11.3%	2	6.9%
Transportation Infrastructure	30.7	10.1%	2	6.9%
Energy Shipping	24.3	8.0%	4	13.8%
Gas Infrastructure	10.6	3.5%	2	6.9%
Other Oil and Gas	Dil and Gas 7.2		1	3.4%
	304.4	100.0%	29	100%

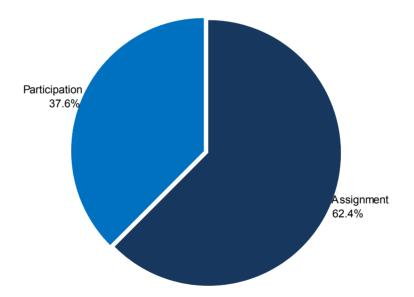
# By Value %

By Loan %



# **Assignment Vs. Participation as of 30-Sep-2020**

	Direct Assignments			Participation		
Туре	Number of Loans	Aggregate par amount outstanding (US\$m)	Percentage of Aggregate par amount outstanding portfolio	Number of Loans	Aggregate par amount outstanding (US\$m)	Percentage of Aggregate par amount outstanding portfolio
Loans that are supported by multilateral financial institutions	3	42.6	14.0%	1	22.1	7.3%
Loans that are supported by export credit agencies	0	0.0	0.0%	7	63.3	20.8%
Other Loans	15	147.3	48.4%	3	29.1	9.6%
Total	18	189.9	62.4%	11	114.5	37.6%





#### Confirmation by the Manager:



Clifford Capital Pte. Ltd. continues to hold the Retention Notes; and



It has not sold, hedged or otherwise mitigated its credit risk under or associated with the Retention Notes or the underlying portfolio of Collateral Obligations, except to the extent permitted in accordance with the EU Retention Requirements.



